
## STARAND STRIPE EVENT KIT

MEET A BROTHER AND SISTER TEAM WHO CAN MOOOVE MOUNTAINS WHEN THEY WORK TOGETHER!



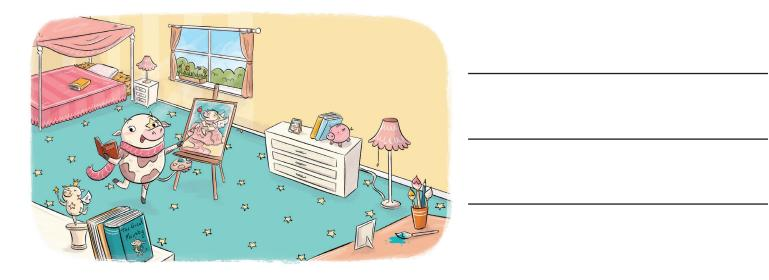
written by M. J. Offen illustrated by Ruth Bennett

**PIXEL**INK



#### SIMILAR BUT DIFFERENT

Star and Stripe are brother and sister and best friends, but they are opposites. Can you think of adjectives to describe Star and Stripe?





Who do you most identify with—Star or Stripe?



Star & Stripe: Grand Opening! by M. J. Offen Illustrated by Ruth Bennett ISBN: 9781645950103











### IDIOM MATCHING

An idiom is an expression that cannot be understood from the meanings of its separate words but that has a separate meaning of its own. Can you match the idiom to the correct meaning?

1. Moo-lah

a. High Five

2. Rump Roast

b. Angry and Hungry

3. Hooves

c. Hands

4. High Hoof

d. Disagree

5. Butting Heads

e. Money

6. Hangry

f. Bottom

Answers: 1. e, 2. f, 3. c, 4. a, 5. d, 6. b



Star & Stripe: Grand Opening! by M. J. Offen Illustrated by Ruth Bennett ISBN: 9781645950103












# GRAND OPENING FANCY FLYERS

Help Star and Stripe decorate and fill out their flyer! Then cut out and share in time for the Grand Opening.





Star & Stripe: Grand Opening!

by M. J. Offen

Illustrated by Ruth Bennett ISBN: 9781645950103









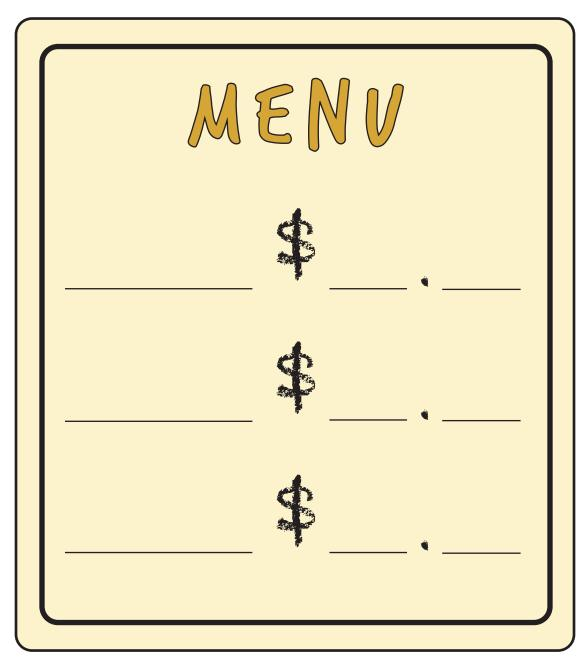




#### ORDER UP!



Create a menu for Star and Stripe. Make sure everything on the menu is vegetarian. And don't forget to add prices!





Star & Stripe: Grand Opening! by M. J. Offen Illustrated by Ruth Bennett ISBN: 9781645950103 PIXEL INK











## RESTAURANT ESSENTIALS WORD SEARCH

S K F Н F M Τ K M S E F E S X E T P Z N Τ S M G R Т U T K R K Q W R Ζ B Α J M Α E F P X P M T P  $\bigcirc$ G F G S S G R Α R B Α R N Z S C F U V R P G B R G R

GRASS BURGER STAR STRIPE BARN
GRILL MOO PATTIES BUNS HOOVES



Star & Stripe: Grand Opening! by M. J. Offen Illustrated by Ruth Bennett ISBN: 9781645950103











#### ENJOY YOUR MEAL!

Draw a picture of your favorite kind of burger.
Don't forget all the toppings!



Star & Stripe: Grand Opening!

by M. J. Offen

Illustrated by Ruth Bennett ISBN: 9781645950103













#### HEAD CHEF

Make your own chef hat! Make sure to have an adult help you.

#### MATERIALS

- White card stock
- Ruler
- Scissors or paper cutter
- Stapler
- Tape
- White tissue paper



#### INSTRUCTIONS

- 1. Cut 2 pieces of card stock, lengthwise, into strips 3 inches wide.
- 2. Staple the strips together to form one long strip of paper. The strip of paper should be long enough to fit around your head.
- 3. Decorate the long strip of paper if you like.
- 4. Take a sheet of tissue paper and slowly bunch it along the top edge of the card stock, taping it to the strip as you go.
- 5. When you get to the end of your first piece of tissue paper, bend the long strip of card stock into a circle. Staple the ends together at the top and bottom.
- 6. Continue to bunch up the tissue paper, taping it to the inside of the card stock circle until you have made it all the way around.
- 7. Affix a few pieces of tape inside the hat to hold any gaps in the tissue paper together.
- 8. Wear and enjoy your chef hat!

Now you're ready to be a chef with Star and Stripe!



Star & Stripe: Grand Opening! by M. J. Offen Illustrated by Ruth Bennett ISBN: 9781645<mark>9</mark>50103












### COLORING MAKEOVER





Star & Stripe: Grand Opening!

by M. J. Offen

Illustrated by Ruth Bennett ISBN: 9781645950103









